# Small Paving Bike Paths & Parking Lots

Mike Skinner, PE Director of Pavement Engineering





## Why Asphalt?

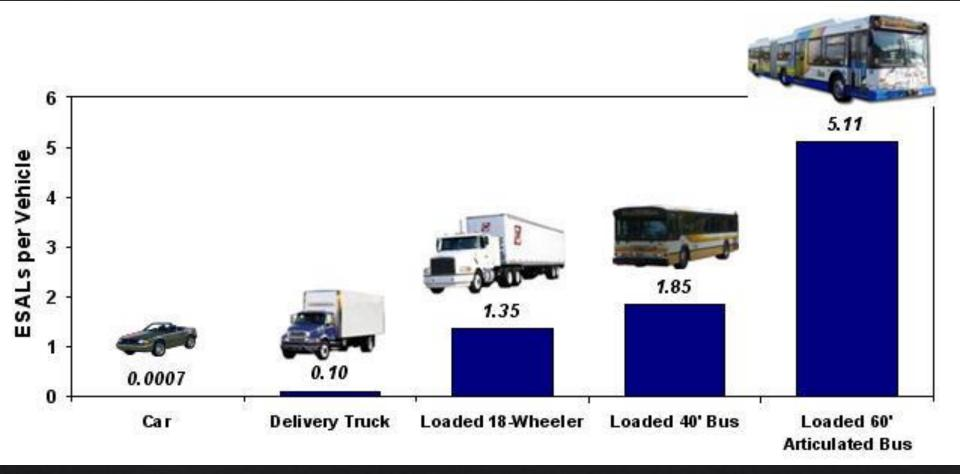
1.0.0

Lower initial construction costs
 Lower maintenance costs
 Ease of maintenance
 Increased snow melt

GRAND OPENING AUGUST 15" at 11 a.m.



## **Vehicle Load Factors**



1 18,000 lb. axle (truck) = 1929 cars 1 bus = 2642 cars







# Superpave Asphalt Binder Specification

Grading System Based on Climate

**PG 76-28** 

Performance Grade

Average 7-day max pavement design temp 64 °C Min pavement design temp - 22 °C





PG ASPHALT BINDER	SUGGESTED USE		
PG 58-34*	Modified asphalt, very low temp. climates, low volume roadways		
PG 58-28	Unmodified, low volume roadways		
PG 64-22	Unmodified, most commonly used PG grade, for low, moderate and high volume roadways		
PG 64-28*	Modified asphalt, Moderate to high volume roadways, colder climates		
PG 70-28*, PG 76-28*	Modified asphalts, very high volume roadway		



# Mix Gyrations

SUPERPAVE GYRATION LEVEL	SUGGESTED USE
50	Very low volume pavements – trails, parking lots, minor residen- tial streets
75	Predominate gyration level, minor and major residential, minor and major collectors, minor and major arterials, highways
100	Very high volume, heavy truck intersections, heavy truck major arterials, high volume interstate highways





SUPERPAVE AGGREGATE	MINIMUM	SUGGESTED USE
GRADATION*	LIFT	
	THICKNESS	
ST (3/8")	1"	Preventive Maintenance thin lift overlays, surface mixes
SX (1/2")	11/2"	Surface mixes, some intermediate mixes
S (3/4")	21/4"	Bottom, intermediate and some surface mixes
SG (1")	3"	Bottom mats for multi lift paving





A GUIDELINE FOR THE DESIGN AND CONSTRUCTION OF ASPHALT PARKING LOTS IN COLORADO



-Project Planning -Design Considerations -Thickness Design -Planned Staged Construction -Materials & Mix Design -Selecting the Right Mix -Construction Recommendations

-Asphalt curbs

-Porous Asphalt



1<sup>st</sup> Edition January 2006 2<sup>nd</sup> Edition December 2016

#### 58,308 sqft → 6,479 sqyd







# Parking Lot Asset Value \$453,530

Maintenance Budget 3% \$13,605 Maintenance Budget 1% \$4,535 Maintenance Budget ½ % \$2,268





# **Colorado Trails & Paths**

Technical Resource
Keys to Quality
Design/Construction
Maintenance
User Preference
Cost Comparisons





## How Not to Design a Bike Path



# The Use of Hot Mix Asphalt for Colorado Trails and Paths

#### **TECHNICAL RESOURCES:**

A Ken 17

"A Guideline for the Design and Construction of Asphalt Pavements for Colorado Trails and Paths"

3<sup>rd</sup> Edition, Fall 2005



# The Use of Hot Mix Asphalt for Colorado Trails & Paths

 The Performance Challenge
 Extend performance life
 Reduce maintenance costs





# The Use of Hot Mix Asphalt for Colorado Trails & Paths

## **The Performance Challenge**



Weed growth

**Shoulder failure** 





Other issues: subgrade failure tree roots, raveling



## The Use of Hot Mix Asphalt for Colorado Trails & Paths

**KEY TO PERFORMANCE** 

"Proper design and construction together with the proper thickness and proper base preparation will help ensure a high quality hot mix asphalt trail or path."





## The Use of Hot Mix Asphalt for Colorado Trails & Paths Design/Construction



- A) the material requirements specified
- **B**) the quality of construction of the contractor and....."








## The Use of Hot Mix Asphalt for Colorado Trails & Paths Design/Construction

*"The performance of a paved trail also depends on.....* 

C) the structural design of the pavement

and the

**D**) investment level of the project





## The Use of Hot Mix Asphalt for Colorado Trails & Paths PERFORMANCE CHALLENGE

"In the past, it was not uncommon for 2" asphalt trails to be constructed on compacted native soil."

**CAUTION:** The performance of a 2" asphalt trail constructed on native soil should not be compared directly with a 6" concrete pavement constructed on 6" of aggregate base.






#### The Use of Hot Mix Asphalt for Colorado Trails & Paths • Design and Construction Tips

• Use the AASHTO design requirements for pavement and shoulders. (allow for drainage)

• "Rich" mixes provide excellent durability and allow for ease of construction and improved surface texture.

• Always use a weed sterilant!!





#### The Use of Hot Mix Asphalt for Colorado Trails & Paths • Design and Construction Tips

• Asphalt pavement thickness minimum of 3"

• Aggregate base course thickness minimum of 6"



 Adequate subgrade preparation and requirements



#### The Use of Hot Mix Asphalt for Colorado Trails & Paths • Design and Construction Tips

- Paving Seams (Construction Joints)
- Compaction
- Inspector's Role
- Subgrade Preparation

"The primary role of the inspector is to ensure that the plans and specifications are being followed."





### The Use of Hot Mix Asphalt for Colorado Trails & Paths

#### User Preference - The Asphalt Advantage -continuous, joint free surface -soft, flexible pavement -ease of repair -lower construction cost

#### Summit County Paved Recreational Pathways System

w 🛞 r

9.0

Copper Mountain

Ski Resort

4

5

Miles

3



13.0

0.5

0

2

Tenmle Peak 12933 Feel

Town of Frisco

X Peak 5 12855 Feet

> Breckenridge Ski Resort

# 55 miles of bike paths

Town of Breckenridge

Town of

Silvenhome

Town

DILLON

Dillon

- 14.0

÷.

1:=10.0

3.0

**'â**0



Keystone

Ski Resort

his map is for display purposes only. Joinet use for legal conveyance, ior necessarily accurate by surveying tandards, and does not comply with lational Mapping Accuracy Standards. 22015 Summit County Government




# SUMMIT COUNTY

#### May – October

#### 200,000 riders

Keep paths open during maintenance & Rehabilitation





More \$ / SY for bike path system than the County's Road Network

一些"这个"别人的好话"的"这些"的"这些"



Full Depth Reclamation or Asphalt Overlay

# Thank You

#### Mike Skinner, PE Director of Pavement Engineering

#### MikeSkinner@co-asphalt.com

#### 720.588.7351

